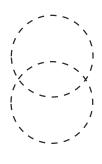


#### CATALOGUE

## Welcome to **Doctog**







Where the essence of luxury intertwines seamlessly with the demands of the medical profession.

Our scrubs redefine comfort, style, and sophistication, setting a new standard.









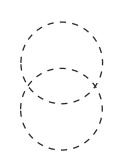
@doctog

Seamless Stitching: Each stitch is meticulously placed to ensure durability and refinement.

Luxurious Fabrics: Experience unparalleled comfort with our premium fabric selection, crafted to withstand the rigors of your daily practice.

Tailored Fit: Our scrubs are expertly cut to flatter your form while allowing for effortless movement and comfort.

Thoughtful Design: Thoughtfully designed pockets and details provide practicality without compromising on style.











#### INTRODUCING EASYFIT

#### FOR TURBAN WEARERS





THE MODEL IS WEARING SIZE L

#### SNAP BUTTONS FOR QUICK, EFFORTLESS DRESSING

Various sizes and colours Butter Fit



THE MODEL IS WEARING SIZE L

#### SELF FASTENERS FOR SWIFT AND SECURE FITTING

Various sizes and colours Available in -Basic Luxury Butter Fit



#### The Color Thesaurus\*

Colors depicted in this image may not fully represent the entire range of options available. Actual colors may vary.



## LIVE IN COLOR

#### **Butter Bliss**

#### **Basic Luxury**









#### **Pastel Perfect**

From vibrant hues to soft pastels, our color palette has it all!

| PASTEL PINK | PALE BLUSH    |
|-------------|---------------|
| LILAC       | PLUM MAUVE    |
| SAGE GREEN  | GREY OWL      |
| BABY BLUE   | ELECTRIC BLUE |
| STEEL BLUE  | MARBLE BLUE   |









#### **Deep Tones**

From vibrant hues to soft pastels, our color palette has it all!

| ARMY GREEN    | FOREST GREEN   |
|---------------|----------------|
| OLIVE GREEN   | CHARCOAL BLUE  |
| BROWN GREEN   | SPANISH GREY   |
| ROYAL BLUE    | TEAL           |
| MIDNIGHT BLUE | BLUE VEIN      |
| CARAMEL       | COCOA          |
| DARK JAM      | IMMORTAL BLACK |

#### DARK CHOCOLATE







#### Scrubbing in Style





#### BOLD AND BLUETIFUL



ROYAL BLUE Various sizes and Embroidery Options



BLUE VEIN Various sizes and Embroidery Options



MIDNIGHT BLUE Various sizes and Embroidery Options



BABY BLUE Various sizes and Embroidery Options



CHARCOAL BLUE Various sizes and Embroidery Options



OTHER SHADES OF BLUE COMING SOON





#### SHOP THIS LOOK OUR SCRUBS ARE AUTOCLAVE PROOF

PRODUCT COLOR - ROYAL BLUE

**CLASSIC V-NECK** Also available in Round Neck, Boat Neck, Chinese Collar Styles

PRODUCT TYPE - BASIC LUXURY

THE MODEL IS WEARING SIZE L

Comfortable Fit Gentle on Skin Anti-microbial 100% Autoclave Proof CUSTOMISABLE EMBROIDERY

LOGO/NAME EMBROIDERY IN DIFFERENT COLORS

#### GREENIVERSE



SAGE GREEN Various sizes and Embroidery Options



BROWN GREEN Various sizes and Embroidery Options



TEAL Various sizes and Embroidery Options



ARMY GREEN Various sizes and Embroidery Options



OLIVE GREEN Various sizes and Embroidery Options



FOREST GREEN Various sizes and Embroidery Options





#### SHOP THIS LOOK OUR SCRUBS ARE AUTOCLAVE PROOF



#### DOWN-TO-EARTH



OAT Various sizes and Embroidery Options



CARAMEL Various sizes and Embroidery Options



DARK CHOCOLATE Various sizes and Embroidery Options



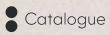
BROWN GREEN Various sizes and Embroidery Options



SPANISH GREY Various sizes and Embroidery Options







#### PASTEL IS ALWAYS A GOOD IDEA









#### Pastel Power Dressing Healers in shades of Happiness



Experience the essence of elegance with our scrubs featuring enchanting pastel color combinations designed to evoke a sense of serenity and sophistication.





#### THINK PINK



PLUM MAUVE Various sizes and Embroidery Options



LILAC Various sizes and Embroidery Options



PASTEL PINK Various sizes and Embroidery Options



DARK JAM Various sizes and Embroidery Options



PALE BLUSH COMING SOON Various sizes and Embroidery Options



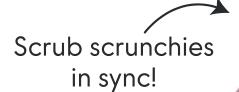


Catalogue

ww.doctog.com

#### Accessorise Your Workwear

Match your scrub top with our stylish scrunchies, designed for both fashion and function. Made from durable fabric, they provide a secure, snag-free hold, perfect for busy healthcare professionals. Available in all colors to perfectly complement your scrubs, these scrunchies add a personal touch to your workwear.



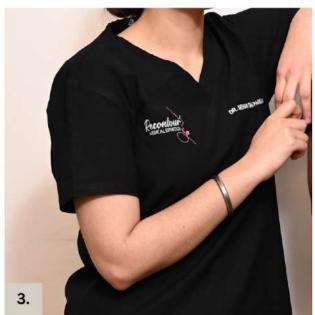




#### **BEST SELLERS**









#### 1. THE MODEL IS WEARING SIZE L

DARK JAM Various sizes and Embroidery Options

#### 2. THE MODEL IS WEARING SIZE L

SAGE GREEN Various sizes and Embroidery Options 3. THE MODEL IS WEARING SIZE S IMMORTAL BLACK Various sizes and Embroidery Options



LILAC Various sizes and Embroidery Options







At Doctog, we've got bottoms for every vibe and preference! Whether you're feeling the sleek joggers, the trendy tapered fit, the classic straight leg, or the chic bootcut, the choice is yours. Pick your favorite and rock your scrubs with confidence!





# Fit Guide **Do**

| _   | 56R     | 66    | 130      | 51/4        | -121      | 47½         |
|-----|---------|-------|----------|-------------|-----------|-------------|
| 3XL | 54R-56R | 64-66 | 126-130  | 49½-51¼     | 116.5-121 | 453/4-47/2  |
| TXX | 50R-52R | 60-62 | 118-122  | 46½-48      | 107.5-112 | 421⁄4-44    |
| XL  | 46R-48R | 56-58 | 110-114  | 431⁄4-443⁄4 | 98.5-103  | 38¾-401⁄2   |
| L   | 42R-44R | 52-54 | 102-106  | 40¼-41¾     | 90-94     | 351⁄2-37    |
| Σ   | 38R-40R | 48-50 | 94-98    | 37-381⁄2    | 82-86     | 321⁄4-333⁄4 |
| s   | 34R-36R | 44-46 | 86-90    | 1 33¾-35½   | 74-78     | 291/4-303/4 |
| XS  | 30R-32R | 40-42 | 78-86    | 30¾-33¾     | 66-74     | 26-291⁄4    |
| XXS | 28      | 38    | 74-78    | 1 29-30¾    | 62-66     | 241⁄2-26    |
|     | 'n      | EUR   | Chest cm | Chest inch  | Waist cm  | Waist inch  |



### Bottom Guide **Nen**'s

| 3XL | 48R-50R | 64-66 | 116.5-121 | 453/4-47//2 |
|-----|---------|-------|-----------|-------------|
| ТХХ | 44R-46R | 60-62 | 107.5-112 | 421⁄4-44    |
| XL  | 40R-42R | 56-58 | 98.5-103  | 38¾-40½     |
| -   | 36R-38R | 52-54 | 90-94     | 351⁄2-37    |
| Σ   | 33R-34R | 48-50 | 82-86     | 321⁄4-333⁄4 |
| S   | 30R-32R | 44-46 | 74-78     | 291⁄4-303⁄4 |
| xs  | 26R-28R | 40-42 | 66-74     | 26-291/4    |
| SXX | 24      | 38    | 62-66     | 24½-26      |
|     | N       | EUR   | Waist cm  | Waist inch  |



## Vomen's Top Fit Guide

| 4XL | 32-34 | 60-62 | 143-155  | 561/4-61    | 131.5-145.5 | 513/4-571/4 |
|-----|-------|-------|----------|-------------|-------------|-------------|
|     |       |       |          |             |             |             |
| 3XL | 28-30 | 56-58 | 131-143  | 51½-56¼     | 117.5-131.5 | 461/4-513/4 |
| XXL | 24-26 | 52-54 | 181-911  | 46¾-51½     | 105-117.5   | 411⁄4-461⁄4 |
| XL  | 20-22 | 48-50 | 611-701  | 42-463⁄4    | 93-105      | 361/2-411/4 |
| L   | 16-18 | 44-46 | 98-107   | 38½-42      | 82.5-93     | 321⁄2-361⁄2 |
| Σ   | 12-14 | 40-42 | 90-98    | 35½-38½     | 74-82.5     | 29-321⁄2    |
| S   | 8-10  | 36-38 | 82-90    | 321/4-351/2 | 66-74       | 26-29       |
| XS  | \$    | 34    | 78-82    | 30³⁄4-32/⁄4 | 62-66       | 241/2-26    |
| XXS | 4     | 32    | 74-78    | 29-30³⁄4    | 58-62       | 22³/4-24//2 |
|     | Ň     | EUR   | Chest cm | Chest inch  | Waist cm    | Waist inch  |

G C adoctog

# Women's Bottom Fit Guide

| 4XL | 32-34 | 60-62 | 131.5-145.5 | 513/4-57//4 |
|-----|-------|-------|-------------|-------------|
| 3XL | 28-30 | 56-58 | 117.5-131.5 | 461⁄4-513⁄4 |
| XXL | 24-26 | 52-54 | 105-117.5   | 411⁄4-461⁄4 |
| XL  | 20-22 | 48-50 | 93-105      | 361/2-411/4 |
| Ч   | 16-18 | 44-46 | 82.5-93     | 321⁄2-361⁄2 |
| Σ   | 12-14 | 40-42 | 74-82.5     | 29-321⁄2    |
| s   | 8-10  | 36-38 | 66-74       | 26-29       |
| XS  | Ŷ     | 34    | 62-66       | 241⁄2-26    |
| XXS | 4     | 32    | 58-62       | 22¾-24½     |
|     | N     | EUR   | Waist cm    | Waistinch   |





Equip your healthcare team in style! Benefit from special discounts on bulk orders. Let's ensure your staff looks and feels their best.

#### REACH OUT FOR A PERSONALIZED CONSULTATION AND EXCLUSIVE DEALS

Catalogue



### TRÈS CHIC I

+91 9815552916 info@doctog.com



